# REGULAR AUDIT WITH REQUIRED SUPPLEMENTAL INFORMATION

For the Year Ended March 31, 2023





88 East Broad Street Columbus, Ohio 43215 IPAReport@ohioauditor.gov (800) 282-0370

Board of Directors Ohio Municipal Joint Self-Insurance Pool 600 E. 9th Street Suite 425 Indianapolis, IN 46240

We have reviewed the *Independent Auditor's Report* of the Ohio Municipal Joint Self-Insurance Pool, prepared by Charles E. Harris & Associates, Inc., for the audit period April 1, 2022 through March 31, 2023. Based upon this review, we have accepted these reports in lieu of the audit required by Section 117.11, Revised Code. The Auditor of State did not audit the accompanying financial statements and, accordingly, we are unable to express, and do not express an opinion on them.

Our review was made in reference to the applicable sections of legislative criteria, as reflected by the Ohio Constitution, and the Revised Code, policies, procedures and guidelines of the Auditor of State, regulations and grant requirements. The Ohio Municipal Joint Self-Insurance Pool is responsible for compliance with these laws and regulations.

Keith Faber Auditor of State Columbus, Ohio

October 27, 2023



#### Regular Audit with Required Supplemental Information For the Fiscal Year Ended March 31, 2023

#### **Table of Contents**

IIILE	PAGE
Independent Auditor's Report	1
Management's Discussion and Analysis	4
Basic Financial Statements:	
Balance Sheet	8
Statement of Income and Changes in Accumulated Surplus	9
Statement of Cash Flows	10
Notes to the Basic Financial Statements	11
Required Supplementary Information: Ten-Year Schedule of Claims Development Information	16
Independent Auditor's Report on Internal Control Over Financial Reporting and on Compliance and Other Matters Based on an Audit of Financial Statements Performed in Accordance with Government Auditing Standards	17



Phone - (216) 575-1630

Fax - (216) 436-2411

# Charles E. Harris & Associates, Inc. Certified Public Accountants

#### **INDEPENDENT AUDITOR'S REPORT**

Ohio Municipal Joint Self-Insurance Pool 600 E 9<sup>th</sup> Street Ste 425 Indianapolis, IN 46240

To the Board of Directors:

#### Report on the Audit of the Financial Statements

#### **Opinion**

We have audited the accompanying financial statements of the Ohio Municipal Joint Self-Insurance Pool (the Pool), which comprise the balance sheet as of and for the year ended March 31, 2023, and the related statement of income and changes in accumulated surplus and cash flows for the year then ended, and the related notes to the financial statements, which collectively comprise the Pool's basic financial statements as listed in the table of contents.

In our opinion, the accompanying financial statements referred to above present fairly, in all material respects, the financial position of the Pool as of March 31, 2023, and the respective changes in accumulated surplus and cash flows thereof for the fiscal year then ended in accordance with the accounting principles generally accepted in the United States of America.

#### **Basis for Opinion**

We conducted our audit in accordance with auditing standards generally accepted in the United States of America (GAAS) and the standards applicable to financial audits contained in *Government Auditing Standards*, issued by the Comptroller General of the United States. Our responsibilities under those standards are further described in the *Auditor's Responsibilities for the Audit of the Financial Statements* section of our report. We are required to be independent of the Pool, and to meet our other ethical responsibilities, in accordance with the relevant ethical requirements relating to our audit. We believe that the audit evidence we have obtained is sufficient and appropriate to provide a basis for our audit opinion.

#### Responsibilities of Management for the Financial Statements

Management is responsible for the preparation and fair presentation of these financial statements in accordance with accounting principles generally accepted in the United States of America; this includes the design, implementation, and maintenance of internal control relevant to the preparation and fair presentation of financial statements that are free from material misstatement, whether due to fraud or error.

In preparing the financial statements, management is required to evaluate whether there are conditions or events, considered in the aggregate, that raise substantial doubt about the Pool's ability to continue as a going concern for twelve months beyond the financial statement date, including any currently known information that may raise substantial doubt shortly thereafter.

#### Auditor's Responsibility for the Audit of the Financial Statements

Our objectives are to obtain reasonable assurance about whether the financial statements as a whole are free from material misstatement, whether due to fraud or error, and to issue an auditor's report that includes our opinion. Reasonable assurance is a high level of assurance but is not absolute assurance and therefore is not a guarantee that an audit conducted in accordance with GAAS and *Government Auditing Standards* will always detect a material misstatement when it exists. The risk of not detecting a material misstatement resulting from fraud is higher than for one resulting from error, as fraud may involve collusion, forgery, intentional omissions, misrepresentations, or the override of internal control. Misstatements are considered material if there is a substantial likelihood that, individually or in the aggregate, they would influence the judgment made by a reasonable user based on the financial statements.

In performing an audit in accordance with GAAS and Government Auditing Standards, we

- exercise professional judgment and maintain professional skepticism throughout the audit.
- identify and assess the risks of material misstatement of the financial statements, whether due to fraud or
  error, and design and perform audit procedures responsive to those risks. Such procedures include
  examining, on a test basis, evidence regarding the amounts and disclosures in the financial statements.
- obtain an understanding of internal control relevant to the audit in order to design audit procedures that are
  appropriate in the circumstances, but not for the purpose of expressing an opinion on the effectiveness of the
  Pool's internal control. Accordingly, no such opinion is expressed.
- evaluate the appropriateness of accounting policies used and the reasonableness of significant accounting estimates made by management, as well as evaluate the overall presentation of the financial statements.
- conclude whether, in our judgment, there are conditions or events, considered in the aggregate, that raise substantial doubt about the Pool's ability to continue as a going concern for a reasonable period of time.

We are required to communicate with those charged with governance regarding, among other matters, the planned scope and timing of the audit, significant audit findings, and certain internal control-related matters that we identified during the audit.


#### Required Supplementary Information

Accounting principles generally accepted in the United States of America require that the management's discussion and analysis and schedule of claims development be presented to supplement the basic financial statements. Such information is the responsibility of management and, although not a part of the basic financial statements, is required by the Governmental Accounting Standards Board who considers it to be an essential part of financial reporting for placing the basic financial statements in an appropriate operational, economic, or historical context. We have applied certain limited procedures to the required supplementary information in accordance with auditing standards generally accepted in the United States of America, which consisted of inquiries of management about the methods of preparing the information and comparing the information for consistency with management's responses to our inquiries, the basic financial statements, and other knowledge we obtained during our audit of the basic financial statements. We do not express an opinion or provide any assurance on the information because the limited procedures do not provide us with sufficient evidence to express an opinion or provide any assurance.

Ohio Municipal Joint Self-Insurance Pool Independent Auditor's Report Page 3

#### Other Reporting Required by Government Auditing Standards

In accordance with *Government Auditing Standards*, we have also issued our report dated September 20, 2023, on our consideration of the Pool's internal control over financial reporting and our tests of its compliance with certain provisions of laws, regulations, contracts and grant agreements and other matters. The purpose of that report is solely to describe the scope of our testing of internal control over financial reporting and compliance and the results of that testing, and not to provide an opinion on the effectiveness of the Pool's internal control over financial reporting or on compliance. That report is an integral part of an audit performed in accordance with *Government Auditing Standards* in considering the Pool's internal control over financial reporting and compliance.



Charles E. Harris & Associates, Inc. September 20, 2023

For the Fiscal Year Ended March 31, 2023 (Unaudited)

This section of the Ohio Municipal Joint Self Insurance Pool's (OMJSP) financial statement contains a discussion and analysis by management of the financial results for the fiscal year ending March 31, 2023.

Content of this unaudited financial report is broken into three sections: *management discussions and analysis* (this section), the *basic financial statements* (including footnotes), and *required supplementary information*.

# **Financial Highlights**

The table below provides a summary of the Pool's assets and liabilities for the fiscal years 2023 and 2022.

	 March 31					
	2023		2022			
Assets						
Cash and cash equivalents	\$ 504,816	\$	864,080			
Member contributions receivable	 337,113		45,384			
Total assets	841,929	909,464				
Liabilities and accumulated surplus						
Losses and loss adjustment expenses payable	637,154		819,242			
Member contributions received in advance	378,987		292,499			
Administrator, sponsor fees and commissions payable	 13,482		(2,347)			
Total liabilities	 1,029,623		1,109,394			
Accumulated surplus / (deficit)	 (187,694)		(199,930)			
Total liabilities and accumulated surplus	\$ 841,929	\$	909,464			

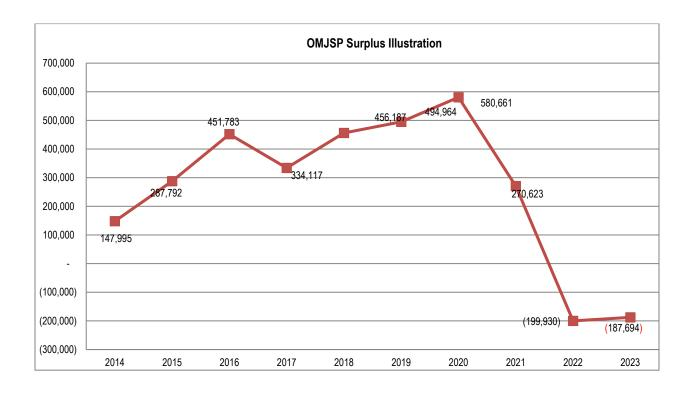
For the Fiscal Year Ended March 31, 2023 (Unaudited)

#### Key financial highlights for fiscal year 2023 are as follows:

- Cash, cash equivalents, investments, and net member contributions received in advance decreased 24%, or \$272,776, from \$1,156,579 in 2022 to \$883,803 in 2023. Pre-paid member contributions received in advance was up \$86,488. The Pool's total assets decreased \$67,535 or 7% to \$841,929 in 2023.
- The Pool's losses and loss expenses reserves decreased 22%, from \$819,242 in 2022 to \$637,154 in 2023. The Pool's consulting actuary determined that the total loss reserves, including an allocation for incurred but not reported losses, were reasonable and fell within the consulting actuary's acceptable range for unpaid losses and loss adjustment expense.
- Member's accumulated deficit decreased by 6% or \$12,236 from (\$199,930) in 2022 to (\$187,694) in 2023.
- The Pool purchases excess of loss property and liability reinsurance to protect its members from unexpected large losses. The Board and the Administrator receive competitive bids annually in order to make sure the excess reinsurance terms remain competitive for Pool members. The Pool's current self-insured retention for property losses is \$100,000 and the liability loss retention is set at \$100,000 per occurrence.
- The Pool has received a determination letter from the Internal Revenue Service indicating that the Pool's income is excludable from taxation. As such the tax returns filed annually indicate no tax liability is due.

For the Fiscal Year Ended March 31, 2023 (Unaudited)

# The Pool's surplus position for the last ten fiscal years is as follows:



For the Fiscal Year Ended March 31, 2023 (Unaudited)

#### **Statement of Income and Expenses**

The table below provides a summary of the Pool's income statement for the fiscal years 2023 and 2022.

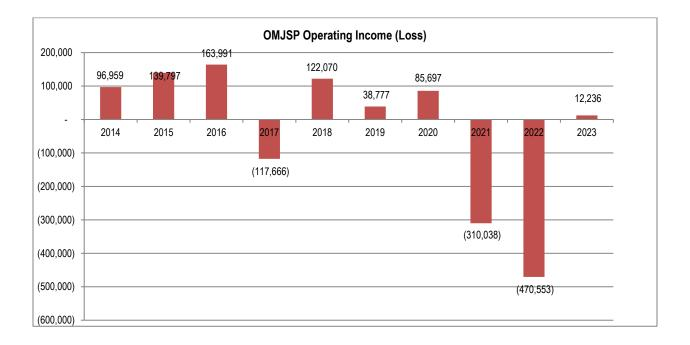
	Years Ended March 31				
	2023	2022			
Revenues					
Gross written contributions	\$ 2,061,253	\$ 2,132,505			
Member surplus contributions	476,759	340,684			
Investment income	12,973	30			
Reinsurance premiums	(1,105,170)	(1,102,849)			
Total	1,445,815	1,370,370			
Expenses					
Losses and loss adjustment expenses	975,052	1,440,139			
Ceded losses recovered	(46,610)	(105,505)			
Administrator, sponsor fees and commissions	448,888	442,007			
Professional fees	45,809	57,043			
Other expenses	10,440	7,239			
Total	1,433,579	1,840,923			
Net Income	\$ 12,236	\$ (470,553)			

- The Pool's gross contribution revenue decreased slightly, reaching \$2,061,253 in 2023 as compared to \$2,132,505 in 2022. Member Surplus contributions increased 40% or \$136,075 to \$476,759 in 2023 as compared to \$340,684 in 2022. Total net revenues after the deduction for reinsurance expenses increased by 6%, or \$75,445, in 2023.
- The Pool experienced favorable loss experience as net claim loss and loss adjustment expenses decreased by 32% or \$465,087, to \$975,052 in 2023 compared to \$1,440,139 in 2022.

For the Fiscal Year Ended March 31, 2023 (Unaudited)

- Commissions and administration fee expenses increased by 2%, or \$6,881 in 2023.
- The Pool's total net operating income for the year increased by \$458,317 from a loss of \$470,553 in 2022 to an overall profit of \$12,236 in 2023.

# The Pool's operating income (loss) for the last ten fiscal years is as follows:



#### **BALANCE SHEET**

	March 31		
		2023	
Assets			
Cash and cash equivalents	\$	504,816	
Member contributions receivable		337,113	
Total assets		841,929	
Liabilities and accumulated surplus			
Losses and loss adjustment expenses payable		637,154	
Member contributions received in advance		378,987	
Administrator, sponsor fees and commissions payable		13,482	
Total liabilities		1,029,623	
Accumulated surplus / (deficit)		(187,694)	
Total liabilities and accumulated surplus	\$	841,929	

See accompanying notes to the financial statements.

# STATEMENT OF INCOME AND CHANGES IN ACCUMULATED SURPLUS

	Year Ended March 31			
		2023		
Operating revenues:				
Gross written contributions	\$	2,061,253		
Member surplus contributions		476,759		
Reinsurance premiums		(1,105,170)		
		1,432,842		
Program expenses:				
Losses and loss adjustment expenses		975,052		
Ceded losses recovered		(46,610)		
		928,442		
Management and administrative expenses:				
Administrator, sponsor fees and commissions		448,888		
Professional fees		45,809		
Other expenses		10,440		
Total operating expenses		1,433,579		
Operating (loss) income		(737)		
Non-operating revenues:				
Investment income		12,973		
Net (decrease) increase in accumulated surplus		12,236		
Accumulated surplus, beginning of year		(199,930)		
Accumulated surplus, end of year	\$	(187,694)		

See accompanying notes to the financial statements.

# STATEMENT OF CASH FLOWS

	Year Ended March 31
	2023
Operating activities	
Member and surplus contributions received	\$ 2,610,054
Reinsurance premiums paid	(1,165,899)
Loss and allocated expenses paid, net of deductibles collected	(1,114,682)
Reinsurance, salvage and subrogation recoveries received	(281,207)
Administrator, sponsor fees and commissions paid	(433,256)
Professional fees paid	(56,027)
Other expenses	68,780
Net cash uses by operating activities	(372,237)
Investing activities	
Investment income	12,973
Net cash provided by investing activities	12,973
Net changes in cash and cash equivalents	(359,264)
Cash and cash equivalents at beginning of the year	864,080
Cash and cash equivalents at end of the year	\$ 504,816
Reconciliation of net income to net cash	
used by operating activities:	
Operating income	(737)
Cash used by operating activities:	
Changes in operating assets and liabilities:	
Member contributions receivable	(291,729)
Losses and loss expenses payable	(182,088)
Member contributions received in advance	86,488
Administrator, sponsor fees and commissions payable	15,829
Net cash used by operating activities	\$ (372,237)

See accompanying notes to the financial statements.

Notes to the Financial Statements March 31, 2023

#### 1. Organization and Significant Accounting Policies

#### **Organization**

The Ohio Municipal Joint Self-Insurance Pool (the "Pool") is an unincorporated nonprofit association which provides a program of property and casualty self-insurance for its member organizations. Membership is restricted to municipal corporations and their instrumentalities in the State of Ohio. Under the terms of the membership agreement, members are subject to a supplemental assessment or a refund, depending on the Pool's underwriting results for each coverage year.

#### **Basis of Presentation**

The Pool accounts for its activities in an enterprise fund and the accompanying financial statements have been prepared in conformity with accounting principles generally accepted in the United States of America ("GAAP"), if they do not conflict or contradict statements issued by the Government Accounting Standards Board ("GASB"). GASB Statement No. 10 Accounting and Financial Reporting for Risk Financing and Related Insurance Issues provides standards for accounting and reporting that apply to public entity risk pools.

#### **Use of Estimates**

The preparation of financial statements requires management to make estimates and assumptions that affect amounts reported in the financial statements and accompanying notes. Such estimates and assumptions could change in the future as more information becomes known, which could impact the amounts reported and disclosed herein.

#### **Cash and Cash Equivalents**

All short-term investments with maturities of three months or less when purchased are classified as cash and cash equivalents and are stated at cost, which approximates market.

#### **Losses and Loss Adjustment Expenses Payable**

The liabilities for losses and loss adjustment expenses and incurred but not reported claims are estimated based on historical information and claim experience and represent management's best estimate of the ultimate cost of claims. Because the ultimate claim costs can be affected by factors such as inflation, legal settlements and damage awards, the estimation process includes considerable variability. Management believes that the recorded liabilities are adequate. The estimates are continually reviewed and updated as experience develops, or new information becomes known; such adjustments are reflected in current operations.

Notes to the Financial Statements March 31, 2023

#### 1. Organization and Significant Accounting Policies (continued)

#### **Revenue Recognition**

Policies are billed on an annual basis. Members are charged a contribution for the insurance coverage(s) provided by the Pool, which is recognized as revenue ratably over the term of the policy (one year). The amount of the contribution is dependent on underwriting factors such as past claim experience, rating and market and competitive factors.

#### **Concentrations of Credit Risk**

All written and surplus contributions are received from cities and municipalities in the State of Ohio.

#### **Income Taxes**

The Internal Revenue Service ("IRC") has determined that the Pool is performing an essential governmental function within the provisions of IRC Section 115 and qualifies as a non-taxable entity, therefore is exempt from filing returns.

#### 2. Concentration of Risk

Cash and cash equivalents represent demand deposits and short-term investments held in three accounts at a commercial bank. Custodial credit risk is the risk that depositor's funds may be lost in the event of a bank failure. Deposits at the Pool's financial institution are insured by the Federal Deposit Insurance Corporation up to \$250,000. The Pool has not experienced any losses in its deposits and management believes it is not exposed to any significant risk to its cash and investments. On March 31, 2023, the Pool's uninsured cash balances totaled \$110,840. To limit its interest rate and credit risk, the Pool invests only in short-term cash and short-term investments with a maturity of two years or less. The Pool has not established a limit on the amount of funds that may be invested with any one institution.

Notes to the Financial Statements March 31, 2023

#### 3. Administrative Services Agreement

The Pool has outsourced its administrative functions to ONB Benefits Administrations LLC DBA JWF Specialty Company ("JWF"), a third-party administrator located in Indiana, under a service agreement effective 2001 and renewable yearly. In accordance with the agreement, JWF performs all policy management, underwriting, billing, claims management and payment functions and financial management for the Pool, and is paid a fee based on a percentage of written contribution. Administrative expenses incurred in connection with this agreement totaled \$265,383 for the year ended March 31, 2023, and are included in administrator, sponsor fees and commissions in the accompanying statements of income and changes in accumulated surplus.

#### 4. Reinsurance

The Pool cedes portions of its gross written contributions to a reinsurer under excess reinsurance agreements to limit its losses. Treaty basis excess of loss contracts in-force protect the Pool against losses over the retention level. On March 31, 2023, the Pool's retention levels are \$100,000 for property and casualty coverages, respectively.

The effect of ceded reinsurance on contributions earned and losses paid for the year ended March 31 is as follows:

	 2023
Reinsurance expense	\$ 1,105,170
Ceded losses and loss expenses	7,929

The Pool remains liable to the extent the reinsuring companies are unable to meet their contractual obligations under reinsurance agreements.

Notes to the Financial Statements March 31, 2023

#### 5. Losses and Loss Adjustment Expenses Payable

The following table provides a reconciliation of the beginning and ending balances of the liability for losses and loss adjustment expenses:

	2023			
Balance on April 1	\$	819,242		
Losses incurred related to:				
Current year		680,718		
Prior years		247,724		
Total losses incurred		928,442		
Paid related to:				
Current year		565,532		
Prior years		544,998		
Total paid		1,110,530		
Balance on March 31	\$	637,154		

Losses incurred related to prior years vary from previously estimated liabilities as the claims are ultimately settled. The changes in amounts incurred related to prior years are the result of the adverse development of settled and open claims.

Losses and loss adjustment expenses payable include a reserve credit for policy deductible amounts billed to the insured. Reserve credits taken for these deductible amounts on March 31 are as follows:

	 2023		
Deductibles receivable	\$ 167,671		
Deductibles recoverable	 235,778		
	\$ 403,449		

Notes to the Financial Statements March 31, 2023

#### 6. Functional Classification of Expenses

Functional classification of expenses for the Pool for the years ended March 31 consisted of the following:

	 2023			
Program (claims)	\$ 928,442			
Management and administrative	 505,137			
Total operating expenses	\$ 1,433,579			

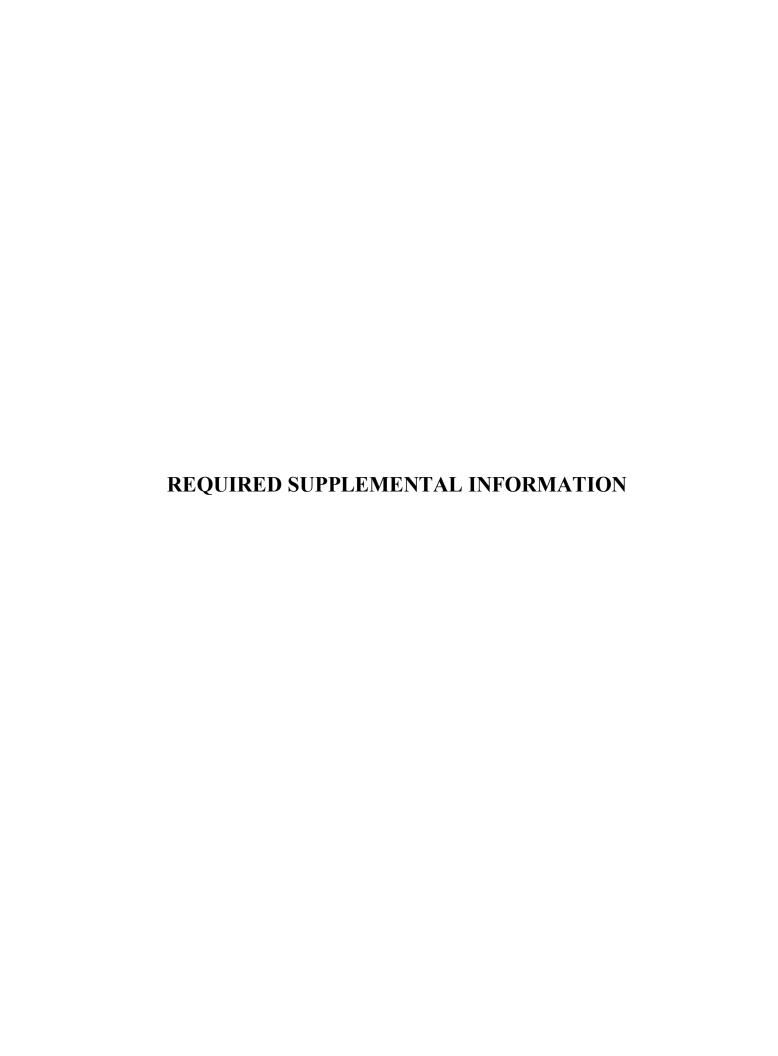
#### 7. Liquidity

The Pool had \$841,929 of financial assets available within one year of the balance sheet date to meet cash needs for general expenditures consisting of cash of \$504,816 and member contributions receivable of \$337,113 as of March 31, 2023. All the Pool's financial assets are to be used to pay claims and operating expenses.

The Pool is funded by member contributions. The Pool must maintain adequate resources to cover claims and operating expenses. As part of its liquidity management, the Pool has the statutory authority to assess the members for surplus deficiencies. Also, as a part of its liquidity management, the Pool has a policy to structure its financial assets to be available as general expenditures, liabilities, and other obligations become due. The Pool invests its cash more than its daily needs in short-term investments to receive a better return on investment as opposed to leaving cash in a lower yielding checking account. In the event of an unanticipated liquidity need, the Pool has the capability to withdraw cash and liquidate short-term investments as needed.

#### 8. Subsequent Events

In accordance with ASC 855 Subsequent Events, the Pool evaluated subsequent events through August 30, 2023, the date these financial statements were available to be issued. There were no material subsequent events that required recognition or additional disclosure in the accompanying financial statements.



# **Ten-Year Schedule of Claims Development Information**

		2014	2015	2016	2017	2018	2019	2020	2021	2022	2023
Gross Written premium	\$	1,741,328	1,993,215	2,197,303	2,262,144	2,217,226	2,204,426	2,205,496	2,257,717	2,132,505	2,061,253
Earned Revenue less Ceded	\$	2,073,554 (898,496)	2,354,458 (850,915)	2,418,046 (941,139)	2,551,763 (1,044,710)	2,572,652 (1,002,216)	2,557,617 (939,436)	2,557,568 (937,317)	2,623,788 (1,056,427)	2,473,189 (1,102,849)	2,538,012 (1,105,170)
Net earned		1,175,058	1,503,543	1,476,907	1,507,053	1,570,436	1,618,181	1,620,251	1,567,361	1,370,340	1,432,842
non-claim Expenses		533,132	613,926	705,211	634,783	626,936	633,775	569,375	549,502	506,289	505,138
Incurred loss and loss adjustment expenses		2014	2015	2016	2017	2018	2019	2020	2021	2022	2023
End of Policy Year	\$	345,890	477,702	398,785	393,160	642,843	732,023	423,709	823,166	945,667	878,116
End of Folicy Teal End of first year	ڔ	447,739	586,607	582,665	539,153	883,105	994,361	566,923	1,215,045	1,115,937	878,110
End of first year		503,800	660,148	789,917	571,498	955,353	1,136,551	625,951	1,262,232	1,113,337	
End of third year		542,376	634,910	809,692	733,555	933,178	1,189,277	621,783	1,202,232		
End of fourth year		529,684	629,860	835,319	714,723	951,333	1,219,227	021,703			
End of fifth year		561,294	629,134	831,404	734,903	956,031	_,,				
End of sixth year		591,294	629,134	831,404	732,403	333,031					
End of seventh year		591,294	629,134	831,404	,						
End of eighth year		591,294	629,134	, -							
End of 9th year		591,293	,								
End of 10th year											
Paid losses and loss adjustment											
expenses (cumulative) as of		2014	2015	2016	2017	2018	2019	2020	2021	2022	2023
End of Policy Year	\$	164,045	266,618	240,611	244,243	456,222	391,534	327,918	536,625	549,814	457,289
End of first year		378,599	485,794	410,484	448,003	744,151	775,651	499,707	851,053	910,247	
End of second year		431,258	577,777	562,003	471,531	909,927	1,025,647	528,787	1,039,532		
End of third year		499,546	627,812	775,984	690,073	924,661	1,158,569	566,758			
End of fourth year		513,418	629,134	813,120	691,424	929,632	1,192,086				
End of fifth year		528,135	629,134	831,404	712,915	936,031					
End of sixth year		576,549	629,134	831,404	722,381						
End of seventh year		591,294	629,134	831,404							
End of eighth year		591,294	629,134								
End of 9th year		591,293									
End of 10th year											

Phone - (216) 575-1630 Fax - (216) 436-2411

# INDEPENDENT AUDITOR'S REPORT ON INTERNAL CONTROL OVER FINANCIAL REPORTING AND ON COMPLIANCE AND OTHER MATTERS BASED ON AN AUDIT OF FINANCIAL STATEMENTS PERFORMED IN ACCORDANCE WITH GOVERNMENT AUDITING STANDARDS

Ohio Municipal Joint Self-Insurance Pool 600 E 9<sup>th</sup> Street Ste 425 Indianapolis, IN 46240

#### To the Board of Directors:

We have audited, in accordance with auditing standards generally accepted in the United States and the standards applicable to financial audits contained in Government Auditing Standards, issued by the Comptroller General of the United States, the financial statements of the Ohio Municipal Joint Self-Insurance Pool (the Pool) as of and for the year ended March 31, 2023, and the related notes to the financial statements, which collectively comprise the Pool's basic financial statements and have issued our report thereon dated September 20, 2023.

#### Internal Control over Financial Reporting

In planning and performing our audit of the financial statements, we considered the Pool's internal control over financial reporting (internal control) to determine the audit procedures that are appropriate in the circumstances for the purpose of expressing our opinion on the financial statements, but not for the purpose of expressing an opinion on the effectiveness of the Pool's internal control. Accordingly, we do not express an opinion on the effectiveness of the Pool's internal control.

A *deficiency in internal control* exists when the design or operation of a control does not allow management or employees, in the normal course of performing their assigned functions, to prevent, or detect and correct, misstatements on a timely basis. A *material weakness* is a deficiency, or a combination of deficiencies, in internal control, such that there is a reasonable possibility that a material misstatement of the Pool's financial statements will not be prevented, or detected and corrected, on a timely basis. A *significant deficiency* is a deficiency, or a combination of deficiencies, in internal control that is less severe than a material weakness, yet important enough to merit attention by those charged with governance.

Our consideration of internal control was for the limited purpose described in the first paragraph of this section and was not designed to identify all deficiencies in internal control that might be material weaknesses or significant deficiencies. Given these limitations, during our audit we did not identify any deficiencies in internal control that we consider to be material weaknesses. However, material weaknesses or significant deficiencies may exist that have not been identified.

Ohio Municipal Joint Self-Insurance Pool Independent Auditor's Report on Internal Control Over Financial Reporting and on Compliance and Other Matters Based on an Audit of Financial Statements Performed in Accordance with *Government Auditing Standards*Page 2

#### Report on Compliance and Other Matters

As part of obtaining reasonable assurance about whether the Pool's financial statements are free from material misstatement, we performed tests of its compliance with certain provisions of laws, regulations, contracts, and grant agreements, noncompliance with which could have a direct and material effect on the determination of financial statements. However, providing an opinion on compliance with those provisions was not an objective of our audit, and accordingly, we do not express such an opinion. The results of our tests disclosed no instances of noncompliance or other matters that are required to be reported under *Government Auditing Standards*.

However, we noted certain matters not requiring inclusion in this report that we reported to the Pool's management in a separate letter dated September 20, 2023.

#### Purpose of this Report

The purpose of this report is solely to describe the scope of our testing of internal control and compliance and the results of that testing, and not to provide an opinion on the effectiveness of the Pool's internal control or on compliance. This report is an integral part of an audit performed in accordance with *Government Auditing Standards* in considering the Pool's internal control and compliance. Accordingly, this communication is not suitable for any other purpose.

Charles Having Assaciation

Charles E. Harris & Associates, Inc.

September 20, 2023



# OHIO MUNICIPAL JOINT SELF INSURANCE POOL OUT OF STATE COUNTY

#### **AUDITOR OF STATE OF OHIO CERTIFICATION**

This is a true and correct copy of the report, which is required to be filed pursuant to Section 117.26, Revised Code, and which is filed in the Office of the Ohio Auditor of State in Columbus, Ohio.



Certified for Release 11/9/2023

88 East Broad Street, Columbus, Ohio 43215 Phone: 614-466-4514 or 800-282-0370